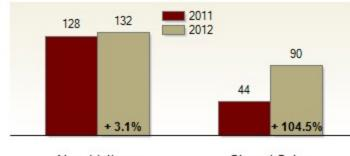
# Patterson-Schwartz Real Estate Residential Market Update

### As of Tuesday, November 13, 2012 9:26:28 AM

Cecil County, Maryland	October			Year To Date		
	2011	2012	Change	2011	2012	Change
New Listings	128	132	+ 3.1%	1455	1476	+ 1.4%
Closed Sales	44	90	+ 104.5%	647	656	+ 1.4%
Pending Sales	44	63	+ 43.2%	658	708	+ 7.6%
Median Sales Price	\$193,000	\$212,500	+ 10.1%	\$200,000	\$197,500	- 1.3%
% of Original List Price Received at Sale	84.5%	90.5%	+ 6.0%	86.5%	88.5%	+ 2.0%
Average Days on Market Until Sale	168	120	- 28.6%	131	120	- 8.4%
Total Residential Listing Inventory (as of 10/31)	841	779	- 7.4%			
Single-Family Detached Inventory (as of 10/31)	689	662	- 3.9%			

### Activity: October



2011

2012

New Listings

\$212,500

**Median Sales Price** 

\$193,000

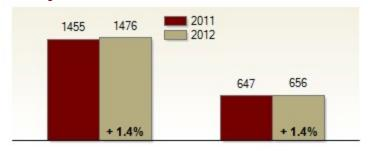
Closed Sales

\$200,000 \$197,500

Year to Date

- 1.3%

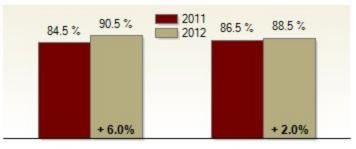
### Activity: Year to Date



New Listings

Closed Sales

# Percent of Original List Price Received at Sale



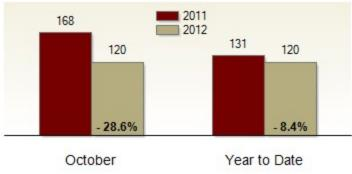
October

Year to Date

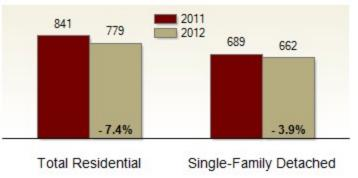


+ 10.1%

October



## Inventory of Homes for Sale: October



All information presented is based on data supplied by MRIS MLS. MRIS MLS does not guarantee nor is it responsible for its accuracy. Data maintained by the MLS may not reflect all real estate activities in the market. Information is deemed reliable but not guaranteed.