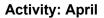


Patterson-Schwartz Real Estate Residential Market Update

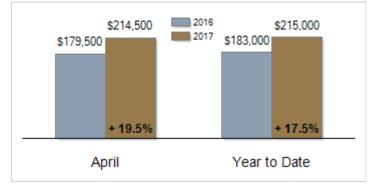
As of Wednesday, May 10, 2017 4:38:42 PM

	April			Year To Date		
Cecil County, Maryland	2016	2017	Change	2016	2017	Change
New Listings	229	202	- 11.8%	710	712	+ 0.3%
Closed Sales	126	96	- 23.8%	387	369	- 4.7%
Pending Sales	133	110	- 17.3%	442	438	- 0.9%
Median Sales Price	\$179,500	\$214,500	+ 19.5%	\$183,000	\$215,000	+ 17.5%
% of Original List Price Received at Sale	92.5%	94.3%	+ 1.8%	91.7%	93.1%	+ 1.4%
Average Days on Market Until Sale	94	83	- 11.7%	98	102	+ 4.1%
Total Residential Listing Inventory (as of 04/30)	736	631	- 14.3%			
Single-Family Detached Inventory (as of 04/30)	608	522	- 14.1%			

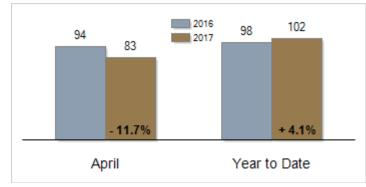




Median Sales Price



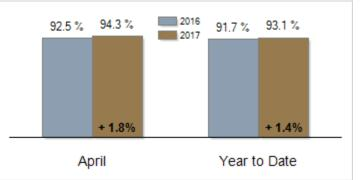
Average Days on Market Until Sale



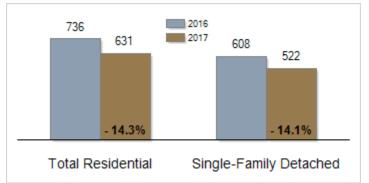
Activity: Year to Date



Percent of Original List Price Received at Sale



Inventory of Homes for Sale: April



All information presented is based on data supplied by MRIS MLS. MRIS MLS does not guarantee nor is it responsible for its accuracy. Data maintained by the MLS may not reflect all real estate activities in the market. Information is deemed reliable but not guaranteed.